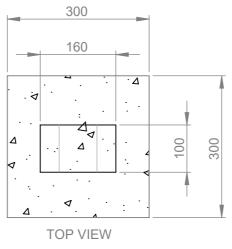
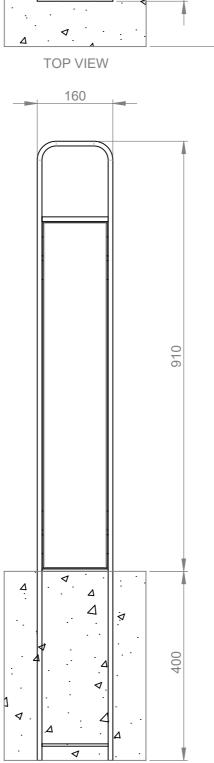
# 400 275 225 々 125.2 . 4 TOP VIEW 160 400 FRONT VIEW (BOLT DOWN)

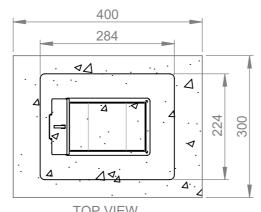


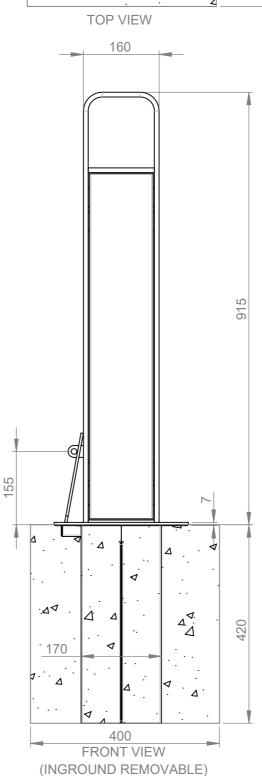


300

FRONT VIEW

(EXTENDED LEG)





# INSTALLATION DETAILS (RECOMMENDATIONS ONLY)

CONCRETE FOOTING, 25MPA:

#### **BASE PLATE FIXING**

BOLT DOWN TO FOOTINGS WITH 4X M12X75MM
DYNABOLTS OR SIMILAR (SUPPLIED BY INSTALLER)
- L400MM X W300MM X H300MM MINIMUM FOOTING SIZE

- CONCRETE SLAB MINIMUM 125mm THICK

#### **EXTENDED LEG**

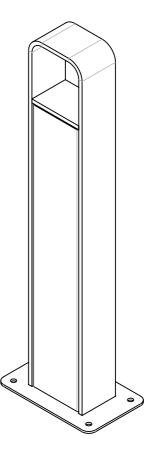
SET LEG INTO FOOTING

- L300MM X W300MM X H400MM MINIMUM FOOTING SIZE

## REMOVABLE BOLLARD (INGROUND SLEEVE)

SET SLEEVE INTO FOOTING

- L400MM X W300MM X H420MM MINIMUM FOOTING SIZE







Commercial Systems Australia Pty. Ltd.

42 Orchard Street, Kilsyth South, VIC phone: (03) 9723 4111 fax: (03) 9723 3494 ail: design@commercialsystems.com.au

Model Code: SB2110 Model Description: Nexus Bollard

### Drawing: CS9338 Sheet Number: 20

Sheet Number: 20 Sheet Description: Install

Drawn By: GS Date Drawn: 18/10/2023 Revision Number: 1

SCALE 1:8

ALL DIMENSIONS IN MILLIMETERS
UNLESS OTHERWISE STATED
ALL PARTS CENTRED UNLESS SPECIFIED

## TOLERANCES

X +/- 1mm X.X +/- 0.5mm X.XX +/- 0.05mm